Atkinson FUELSTOP

THERMOSTATIC FIRE VALVE



The reset button can be used as an isolation valve when the burner is being serviced by pulling the button down but must be pressed up to activate the valve into the open position before the burner is fired up.

The capillary tube and sensor is intrinsically joined to the valve and must not be broken or cut, if this happens the valve will fail safe and any outstanding warranty will be void.

The Fuelstop does not require a power supply as its operation is mechanical. When the sensor detects heat at the burner that is above the set temperature range. The fluid in the sensor expands bellows in the valve body forcing the valve to snap closed. Note: The valve cannot be reset until the temperature has returned to normal.



FUELSTOP Fire Valve:

The Fuelstop is a safety valve designed to shut down the flow of fuel to the appliance in the event of the burner overheating or a fire near the appliance.

The valve is to be installed in the oil line at point of entry to the building. The sensor to be passed though the wall into the building and positioned above the burner in accordance with the burner manufacturer's instructions.

The oil line and capillary should be sleeved as it passes through walls and there should not be any sharp bends made in the capillary tube.

The safety valve is of a robust mechanical design manufactured of non-corrosive materials for external installation. Please ensure that the valve is installed with the reset button pointing down so that rain water cannot enter the valve body. (if it is necessary to install in vertical pipe work or upside-down, the valve must be housed in a weather proof enclosure).



The Fuelstop operates positively and quickly when required to do so due the products quality, design and its fluid filled sensor. (Valves that use air in the sensor can, in cold weather, nuisance trip and take longer to operate when necessary).

When the valve is tripped, appropriate action must be taken to restore normal operating conditions before the valve is re-set.

Fire Valves should be tested annually when the burner is serviced.

FUELSTOP Fire Valves comply with BS 5410 and are tested to OFS E101 being OFCERT certificated.





Technical Specification

Valve Body and Cover Brass

Sensor and Phial Copper

Seals Viton & HNBR

Fuel Line Connections 3/8 BSPF FVC-72**10 & FVC-95**10

With 10mm compression fittings:

Nut Brass

Olive Copper

Support Tube Brass

Fuel Line Connections 1/2 BSPF FVC-72**12 & FVC-95**12

Capillary length 72 degree:

1.5m (5ft) 3m (10ft) 6m (20ft) 10m (33ft) 12m (40ft) 15m

(50ft) 20m (66ft) 25m (83ft) 35m (116ft)

Sensor: 150mm long 12mm diameter.

Capillary length 95 degree:

2m (6.5ft) 3m (10ft) 6m (20ft) 10m (33ft) 12m (40ft) 15m

(50ft) 20m (66ft) 25m (83ft) 35m (116ft)

Sensor: 175mm long 12mm diameter.

Max Fuel Flow Rate:

Kerosene:

3/8 (10mm) connection 180ltr/hr at 1.2m head

½ (15mm) connection 360ltr/hr at 1.2m head

Diesel:

3/8 (10mm) connection 168ltr/hr at 1.2m head

½ (15mm) connection 335ltr/hr at 1.2m head

Min & Max shutdown temperature range:

FVC - 72**** 66 – 72 degrees Centigrade

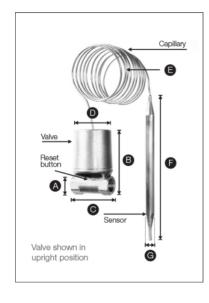
FVC – 95**** 86 – 96 degrees Centigrade

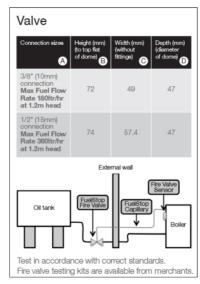
Valve Body Dimensions:

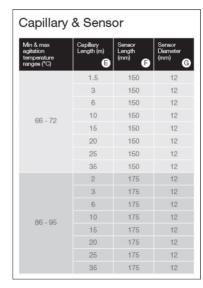
Hight: Width:

3/8 (10mm) 72mm 49mm

½ (15mm) 74mm 57.4mm







Manufactured by

Atkinson Equipment Limited

Moat Road West Wilts Trading Estate Westbury Wiltshire BA13 4JF

Tel: 01373822220 - Fax: 01373826996 - email: sales@fuelstop.co.uk