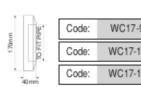
WC CONNECTOR WALL FLANGES



| | | TO FIT OVER PIPE SIZE |
|-------|----------|--------------------------|
| Code: | WC17-90 | 90mm |
| Code: | WC17-110 | 110mm |
| Code: | WC17-114 | 114mm |
| | | |

ANTI CROSS-FLOW AND RODENT BARRIER VALVE







McALPINE & CO. LTD.,

Kelvin Avenue, Hillington, Glasgow G52 4LF. Telephone: 0141-882 3213 Fax: 0141-891 5065

Fax: Orders (Sales Office) 0141-883 5697 Website: www.mcalpineplumbing.com

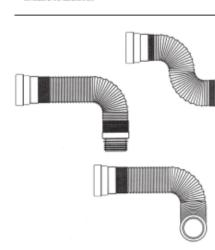
© McAlpine & Co. Ltd. July 2016

Flexible WC Connectors · All inlet seals will fit 97-107mm diameter

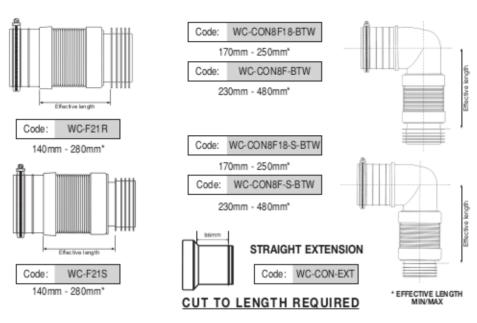
- pan spigot.

 WC-F18R: WC-F23R: WC-F26R: WC-F23RV:
- WC-F26RV: WC-CON8F and WC-CON8FV fit inside 4"/110mm diameter pipe. WC-F18S: WC-F23S: WC-F26S: WC-F23SV and
- WC-F26SV fit inside 31/2"/90mm diameter pipe.
- Connectors with a plain end have an
- outside diameter of 110mm. All Connectors with 1¹/₄" Universal Boss
- include Blank Cap with 11/2" BSP Thread.
- Installations requiring an extended straight length should be supported firmly to prevent any sagging.

 • Do not attempt to clear blockages with the use
- of drain rods. WHEN INSTALLING THE WC CONNECTOR TO THE
- WC PAN SPIGOT WE RECOMMEND THAT THE INLET SOCKET OF THE CONNECTOR BE LUBRICATED WITH CLEAN WATER THEN PUSHED FIRMLY ON TO THE SPIGOT OF THE WC PAN. THE SOIL PIPE TO BE BE CUT SQUARE AND FREE OF ANY DEBRIS. THE FINNED SEAL SPIGOT OUTLET OF THE WC CONNECTOR MAY BE LUBRICATED WITH SILICONE GREASE TO AID ISTALLATION INTO THE INTERNAL DIAMETER OF THE SOIL PIPE.
- Do not over extend or pull flex off inlet and outlet locations. Extend flex by pulling from the middle of the flex and not from the fixture locations.



FLEXIBLE WC CONNECTORS FOR BACK TO WALL WC PANS



- Tested to BS5627: 1984.
- Tests prove conclusively that there is no build-up of sediment.
- Keep sharp tools and abrasive materials away from flexible pipe.
- Do not over tighten the jubilee clip.
- Power tools must not be used to tighten the jubilee clip. Do not over extend or pull over the recommended length.
- Installations requiring an extended straight length should be supported.
 - Ensure all joints are secure before final fix of the WC pan.
 - Do not attempt to clear blockages with the use of drain rods.

FIXING ADVICE FLEXIBLE HOSE CLIP DRIVER

We would recommend the use of a Flexible Hose Clip Driver as illustrated to tighten the jubilee clip. (Standard 7mm driver for hose clips as shown).

Please note: When these products are used on excessively misshapen pan outlet spigots, the use of silicone sealant can be an advantage to ensure an air and water tight seal is achieved.

Plumbing Products

Flexible and MACFIT Connectors

G INSTRUCTION 2 DIMENSIONAL LEAFLE



STANDARD CONNECTORS

Code: WC-F18R 100mm - 160mm Code: WC-F23R 140mm - 290mm

100mm - 160mm

140mm - 290mm

170mm - 410mm

Code:

Code:


Code:

WC-F26R

Code: WC-F18S

WC-F23S

WC-F26S



Code: WC-CON8F 220mm - 400mm Code: WC-CON8F18 190mm - 270mm

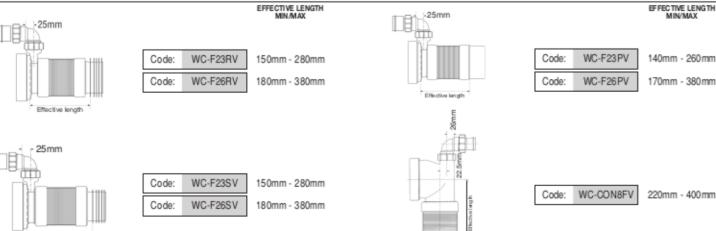
130mm - 260mm

Code: WC-F23P

Code:

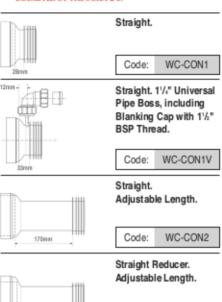
WC-F26P

CONNECTORS WITH 11/4" UNIVERSAL BOSS



Rigid WC Connectors

- Tested to BS5627.
- · All inlet seals will fit 97-107mm diameter pan spigot.
- · All outlet seals will fit inside 4"/110mm diameter pipe except WC-CON2B, WC-CON5B, WC-CON7B, WC-EXTB and WC-EXTD which fit inside 31/2"/90mm diameter pipe.
- · Connectors with a plain end have an outside diameter of 110mm.
- WHEN INSTALLING THE WC CONNECTOR TO THE WC PAN SPIGOT WE RECOMMEND THAT THE INLET SOCKET OF THE CONNECTOR BE LUBRICATED WITH SPIGOT OF THE WC PAN. THE SOIL PIPE TO BE BE CUT SOLIARE AND FREE OF ANY DERRIS. THE FINNED SEAL SPIGOT OUTLET OF THE WC CONNECTOR MAY BE LUBRICATED WITH SILICONE GREASE TO AID ISTALLATION INTO THE INTERNAL DIAMETER OF THE SOIL PIPE.





90° Space Saving Bend. Adjustable Length.


Code: WC-CON2B



45° Angle.



Code: WC-CON16



Straight Extension. Adjustable Length.

Code: WC-EXTA



Straight Extension Adjustable Length.

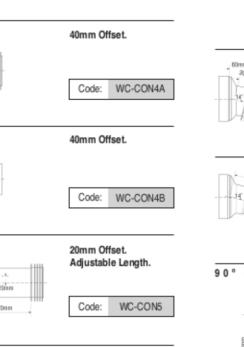






10mm Offset Extension Adjustable Length.

Code: WC-EXTD



24mm Offset Reducer.

Code: WC-CON5B

Adjustable Length.

Straight.

Adjustable Length

20mm Offset.


Code: WC-CON3

Code: WC-CON4

MACFIT (patent pending)

WC Connectors Manufactured in EVA

- Tested to BS 5627: 1984
- · Inlet seals will fit Pans manufactured to BS 5503/4 and BS 1213.
- Outlet seals will fit inside 4" /110mm diameter pipe except MAC-EXTB which fits inside 31/2"/90mm pipe and MAC-EXTC which fits inside 3"/75mm pipe.
- WHEN INSTALLING THE WC CONNECTOR TO THE WC PAN SPIGOT WE RECOMMEND THAT THE INLET SOCKET OF THE CONNECTOR BE LUBRICATED WITH CLEAN WATER THEN PUSHED FIRMLY ON TO THE SPIGOT OF THE WC PAN. THE SOIL PIPE TO BE CONNECTED TO THE CONNECTOR OUTLET SHOULD BE CUT SQUARE AND FREE OF ANY DEBRIS. THE CONNECTOR MAY BE LUBRIC ATED WITH SILIC ONE DIAMETER OF THE SOIL PIPE.





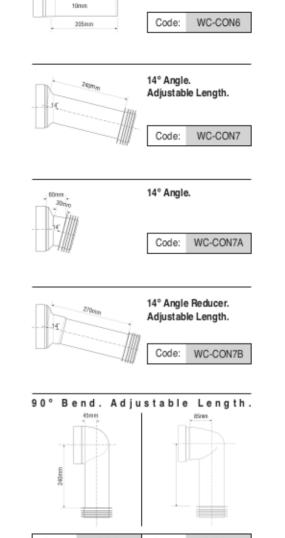
Straight. 31/2"/90mm Outlet.

Code: MAC-3 20mm Offset.



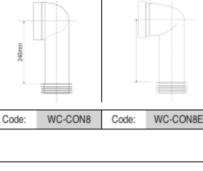
25mm

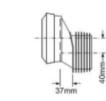
4"/110mm Outlet. Code: MAC-4



10 mm Offset.

Adjustable Length

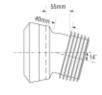




40mm Offset. 4"/110mm Outlet.

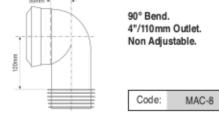
Code: MAC-4A

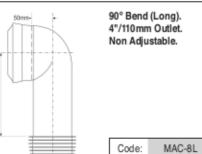


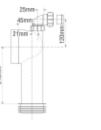


14° Angle. 4"/110mm Outlet

Code: MAC-7A







Pipe Boss, including Blanking Cap, with 11/2" BSP Thread. Adjustable Length.


90° Bend, 11/4" Universal



90° Bend.


Adjustable Length.



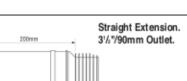




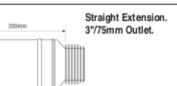














Linking Connector

(Polypropylene).

Code: MACLINK